

23/10/2007 Viviane Mpinga

www.fischbein.com

« Latest developments in Sewing machines to close open mouth bags»





IAOM 2007

1. General requirements for the bag closing section

- * Cost reduction
- * Reliability
- * Flexibility
- * Light daily maintenance
- * Easy integration into existing lines

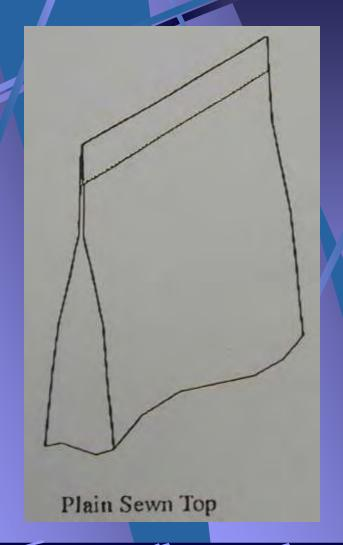
2. Expected performances for the bags and their closures

- *Evolution of bags
- *Mechanical performance
- *Aesthetical or cosmetic performance


3. Solutions to close "open mouth" bags by sewing


- * Plain sewing
- * Sewing with folding
- * Sewing with crepe paper
- * Sewing with easy open tape
- * Tape over sewing

3. Sewing: plain sewing



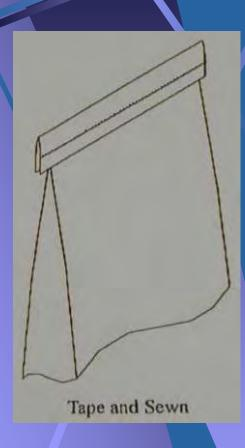
3./Sewing: sewing with folding





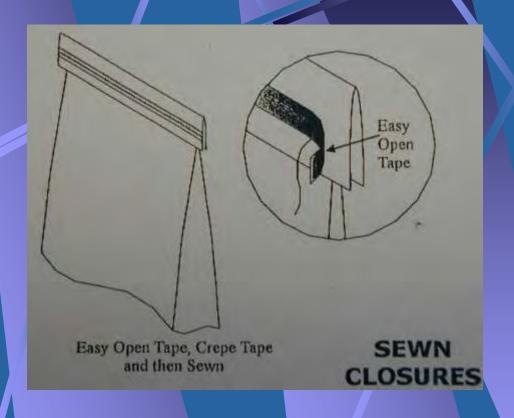
3. Sewing: tape sewing







3. Sewing: tape sewing with easy open





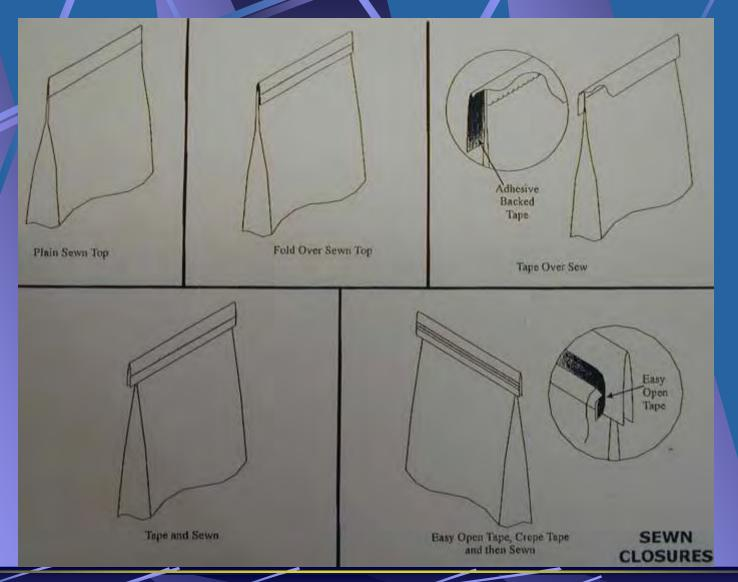
3./Sewing: tape over sewing





IAOM 2007

12







TAOM 2007 14

3. Sewing: automatic sewing operations

The Key element = the Sewing Head



IAOM 2007

3. Sewing: automatic sewing operations

The Key element = the Sewing Head

- * Compact design
- * Low weight
- * Variable speed, adjustable by pulley
- * Completely sealed in oil
- * Easy adjustment of thread tension
- * Rotary knife



IAOM 2007




IAOM 2007



IAOM 2007 19

3. Sewing: infeeds





IAOM 2007

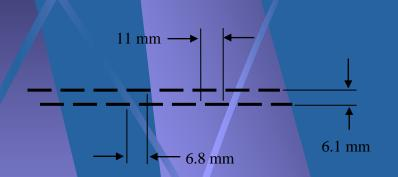
20



IAOM 2007 21

3/ Sewing: twin needle Sewing Head





3. Sewing: twin needle Sewing Head



IAOM 2007 23

3/ Sewing: twin needle Sewing System





IAOM 2007 24



Thank you for your presence and your attention!